



#### **SPECIFICATIONS**

#### **MEASURED PARAMETERS**

(4) Differential Voltage: 512 s/c, 16 bit resolution

0-1000Vrms, AC/DC, ±0.1 % reading, <40V ±0.5%FS

IEC 61000-4-30 Class A: 60-1000Vrms, ±0.1 % of Udin, range of 10%-150% of Udin

Transients: 0-1414Vpk, ±0.2 % of Udin

Transients - High Speed: 1MHz, 10-2000 Vpk, +/- 10% of reading, +/- 0.5% FS

(4) Current (rms): 512 s/c, 16 bit resolution

Range probe dep., AC/DC, +/- 0.1% reading +/- 0.05% FS,

Transients - High Speed: 1MHz, Range probe dep., 10% of Reading, +/- 0.5%FS

#### Frequency:

16-25Hz, 42.5-69Hz, +/- 0.01Hz

#### **CALCULATED PARAMETERS**

#### Power/Energy - 1 Second sampling

Real Power (W) - P: meets 0.2S requirements, range probe dep.

Apparent Power (VA) - S: meets 0.2S requirements, range probe dep. Reactive Power (var) - Q: meets 0.2S requirements, range probe dep.

Power Factor (W/VA) -"true" -1 to 0 to +1

Displacement PF -1 to 0 to +1

Demand (in W): meets 0.2S requirements, range probe dep.

Energy (in Wh): meets 0.2S requirements, range probe dep.

#### Distortion - 200ms, 3 sec, 10 min windows

Vthd: 0-100%, +/- 5% for V>=10% Vnom,

V Ind Harm: DC, 2-127, +/- 5% for V>=10% Vnom

Ithd: 0-100%, +/- 5% for I>=10% Inom,

I Ind Harm: DC, 2-63, +/- 5% for I>=10% Inom

#### Misc.

Pst - 10 minutes: 0.2-10, +/- 0.05 @ Pst=1 (50/60 Hz only)

Plt - 2 hours: 0.2-10, +/- 0.05 @ Pst=1 (50/60 Hz only)

#### **EASE OF USE FEATURES**

**Automatic Setups** 

Pre-programmed monitoring modes

AnswerModules®- Sag/Dip Directivity, PF Cap, Motor

Dashboards - PQ, Demand & Energy

Simultaneous PQ, Demand & Energy

Mini Report

#### STANDARDS COMPLIANCE

#### **Power Quality**

IEC 61000-4-30 Class A: Edition 2 (2008)

IEEE 1159: 2009

dranetz.com

#### STANDARDS COMPLIANCE (CONTINUED)

#### **Power**

IEEE 1459: 2000

#### **Harmonics**

IEC 61000-4-7 Class 1: Edition 2 (2008)

IEEE 519: 2014

#### **Voltage Flicker**

IEC 61000-4-15: Edition 2 (2010)

IEEE 1453: 2011

#### **Compliance/Testing**

EN 50160: 2010

#### **GENERAL SPECIFICATIONS**

#### **Dranetz HDPO Xplorer**

Size: (10"w x 8"h x 2.75"d) (25.4cm x 20.3cm x 7.00cm)

Weight: 4.2lbs, 2kg

Operating temperature: 0 to 50 deg C (32 to 122 deg F)

Storage temperature: -20 to 55 deg C (-4 to 131 deg F)

Humidity: 10-90% non condensing

2.5 hours run time on full charge, 3 hours charge time

#### **Dranetz HDPQ Xplorer SP (IP65 Enclosure)**

Size: (11"w x 6.5"h x 2.5"d), (27.9cm x 16.5cm x 6.4cm)

Weight: 3.2lbs, 1.45kg

Operating temperature: -10 to 50 deg C (14 to 122 deg F)

Storage temperature: -40 to 85 deg C (-40 to 185 deg F)

Humidity: 10-90% non condensing

30 minutes run time on full charge, 3 hours charge time

#### Clock accuracy and resolution

Internal: +/- 1 sec/day at 25deg C

NTP: +/-10 msec

GPS: +/-1 msec

AC Adapter: 90-264(max) 50/60Hz

Memory size: 4GB

Display: 7" WVGA color graphic, Icon based touch LCD, LED Backlit (Xplorer only)

Languages: English, German, Spanish, French, Italian, Swedish, Finnish, Polish, Chinese (traditional and simplified), Thai, Korean

#### COMMUNICATIONS

Ethernet, 802.11 b/g/n Wireless

USB On The Go (OTG)

Bluetooth via USB adapter

VNC remote control

Android® & Apple® App





Dranetz HDPQ® Xplorer SP

IP65 Enclosure - No Display



**Dranetz HDPQ® Xplorer** 7" Color, Touch Display

Simply the Best PQ Analyzer — Don't Miss an Event!



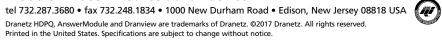
















## **Applications**

With its advanced PQ, Demand, and Energy capabilities, the Dranetz HDPQ® Xplorer family was designed from the ground up to be your all-in-one power monitoring tool. Whether your application requires power quality monitoring, demand/energy monitoring, or both, HDPQ Xplorer's powerful feature set provides you the tools needed to get the job done. HDPQ Xplorer is perfect for applications such as PQ surveys, voltage and current transient studies, fault recording, inrush, motor testing, harmonic analysis, advanced distortion analysis, demand/energy/load studies, and many more.

The HDPQ Xplorer and Xplorer SP offer the exact same measurement features, but in different enclosures that can meet the needs of a wide variety of applications and work environments. The HDPQ Xplorer is a portable instrument with a built in 7", Tablet like LCD display. The same local user interface is also available remotely on a PC, Tablet or Smartphone by using the built in Ethernet or Wi-Fi communications and Dran-View 7, or a free VNC remote control App. The HDPQ Xplorer SP offers the same measurement capabilities and communications, but is housed in an IP65 enclosure without an LCD display, greatly expanding applications into outdoor and harsh environments along with those where an LCD display is undesirable.

## Advanced PO & Energy Capabilities

Dranetz products have a long-standing tradition of having state of the art PQ monitoring capabilities, and the HDPQ Xplorer family is no exception. HDPQ Xplorer meets and exceeds current versions of the most stringent industry monitoring standards, including:

Power Quality - IEC 61000-4-30 Class A. IEEE 1159

Harmonics - IEC 61000-4-7, IEEE 519

Voltage Flicker - IEC 61000-4-15, IEEE 1453 - Including Pinst

Advanced Energy – *IEEE 1459* 

## **Capture High Speed Transients!**

HDPQ Xplorer goes well beyond PQ standards by including transient capture capabilities for both voltage and current, such as: high speed transients to 1 microsecond, peak sample transients, and advanced waveshape change transients that can identify changes from cycle to cycle.

## AnswerModules® – Smart & **Good Looking!**

Only available from Dranetz, AnswerModules are algorithms that automatically identify power quality problems and their source. These diagnostic and reporting tools are based on our decades of analytical experience, benchmarking and troubleshooting work. The HDPQ Xplorer has three built-in AnswerModules:

Sag/Dip Directivity: Automatically identifies the source of a Saa/Dip as being upstream or downstream from the moni-

**Capacitor Switching:** Automatically identifies transients as being Power Factor correction transients.


Motor Analysis: Enables the PQ parameters that are important to motor surveys, and provides a custom dashboard for results.

# HEPO XPLORER SP

## Simply the best PQ Available-Don't Miss An Event!

The Dranetz HDPQ® Xplorer merges the state-of-the-art power monitoring you expect from Dranetz, with 'best in class' communication capabilities to provide our users with a revolutionary monitoring experience.

The **Dranetz HDPQ® Xplorer SP** offers the same great capabilities, but in a hardened IP65 enclosure.



**Dranetz HDPQ Xplorer** Portable with 7" Display

Innovative Package & Wide Screen 7" color, wide screen touch display. 40% larger than before - the largest in the industry!



**Easel and Wire Management** 

#### **Easy to Use Intuitive User Interface**

With their innovative packaging and 7" wide screen color touch display, the Dranetz HDPQ family of instruments are the most powerful and easiest to use power monitoring instruments available. Like your tablet computer, simply use your finger or stylus to easily navigate the intuitive, icon-based user interface. Setting up the HDPQ Xplorer is made easy with automatic setups that detect the circuit type, voltage, etc. and configure the instrument in seconds with typical industry settings. For customized setups, use the manual Wizard mode that guides you step-by-step through each setup. During monitoring, real time measurements can be viewed in many ways, including a color-coded reporting Dashboard, and meter/scope/phasor/ harmonics displays. Recorded data can be viewed over time by using the timeline and event list displays, and also by using compliance reports, such as EN 50160.




**Dashboard Display** 

#### **Reporting & Analysis**

The Dranetz HDPQ Dashboard takes the guess work out of knowing what the instrument has recorded. The Dashboard is a color coded alarm panel with boxes that represent different event types (Sags, Swells, Transients, THD, etc.). Each box shows the real time metered values for the event type, and is color coded to indicate if events of that type have been recorded.

Dran-View® 7 is our industry leading Windows-based software program that enables power professionals to simply and quickly visualize and analyze power monitoring data. Dran-View enhances the Dranetz HDPQ Xplorer instruments with its VNC remote control, downloading, and advanced analytical capabilities. It is successfully used by thousands of customers around the world, and has become the industry leading power management software tool. Dran-View is easy to use, yet adds tremendous value and power to our Dranetz HDPO family of instruments. Of course Dran-View can trend and list data recorded by the instrument, but it also includes a built in report writer, allows you to embed pictures, provides mathematical analysis tools, and even includes a rescue kit to help correct connection mistakes.



**Demand & Energy Trend** 

#### **Demand and Energy Surveys** Managing energy and reducing relat-

ed expenses is always of paramount importance, and in many cases is a corporate mandate. In addition to industry best power quality monitoring capabilities, all of the Dranetz HDPQ family of products also have extensive demand and energy monitoring capabilities for both long and short duration surveys. Unlike other lesser capable instruments, there's more than enough horsepower to perform complete PO and energy surveys simultaneously – it's your choice to survey for PQ, Energy, or both. Seeing results is easy when using the energy and demand Dashboard reports that display real time and accumulated readings in a color-coded reporting format. There's also a billing report that includes your energy rates, including time of use. You can also upload your data to our Dran-View 7 software for viewing, reporting, and printing via PC.



## Safe Remote Accessibility via Dran-View 7<sup>®</sup>, Apps and VNC

DON'T RISK YOUR SAFETY! The Dranetz HDPQ Xplorer comes with a standard Ethernet port, built-in Wireless, and USB Bluetooth communications that allow you to easily comply with today's arc flash and other safety standards. Simply install your HDPQ Xplorer, close the cabinet door, and use your Tablet, Smartphone, PC, or MAC computer to remotely control monitoring and review data. Fully control your instrument remotely, and see exactly what's on the local 7" (Xplorer only) display by using Dran-View 7 or a free VNC program or App for PC, MAC, Apple, and Android devices. Or you can also use the Dranetz HDPQ App for Apple and Android devices to remotely view a real time Dashboard, scope mode, or remotely configure the instrument using automatic setups. For local access, there's also a built-in USB port to copy data to a USB drive or directly to your computer using a Plug-N-Play connection.